2019 USEF Dressage Test Diagrams Third Level

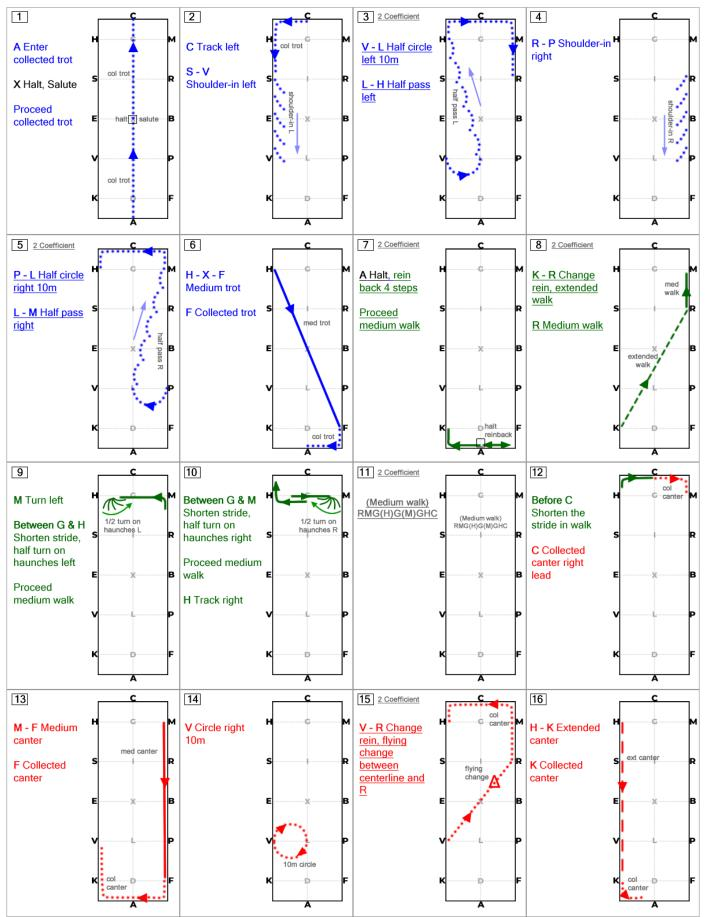
www.mayidesign.com/dressagetests/



Reproduced with permission of USDF ©2018 United States Dressage Federation (USDF) and United States Equestrian Federation (USEF) All rights reserved. Reproduction without permission is prohibited by law.

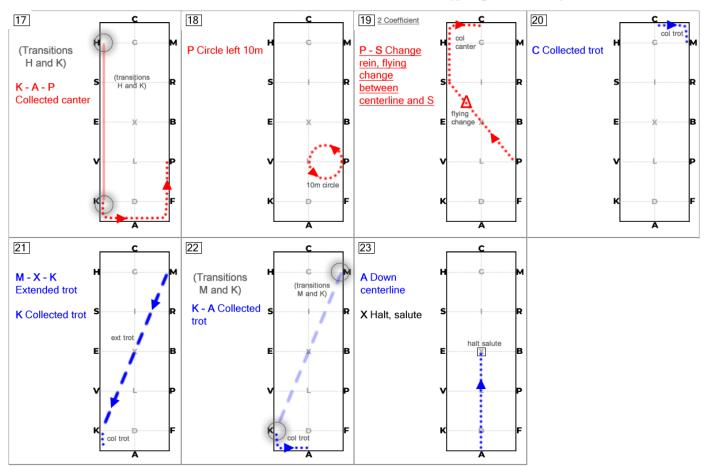


Neither USDF nor USEF is responsible for any errors or omissions in the publication or for the use of its copyrighted material in an unauthorized manner.

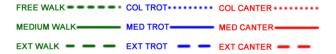


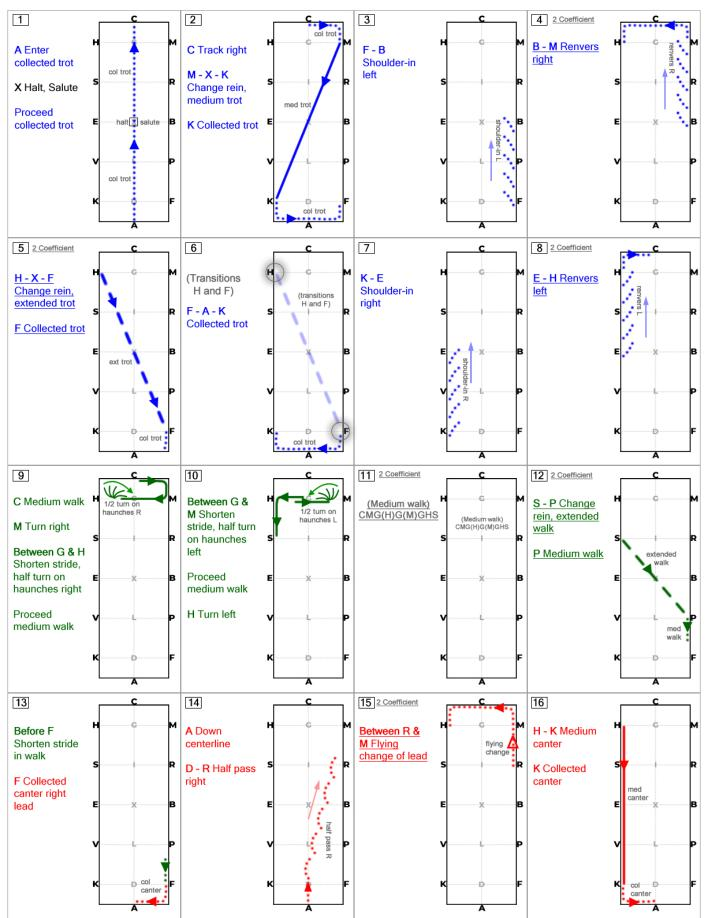
2019 USEF THIRD LEVEL TEST 1 (page 1 of 2)

©United States Dressage Federation (USDF) and United States Equestrian Federation (USEF)



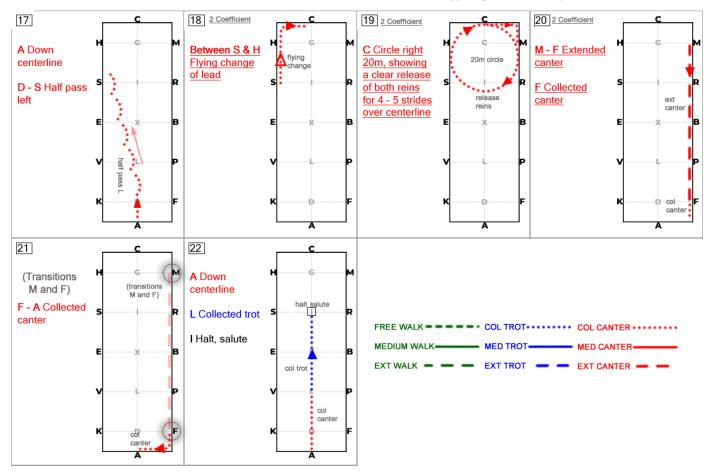
2019 USEF THIRD LEVEL TEST 1 (page 2 of 2)



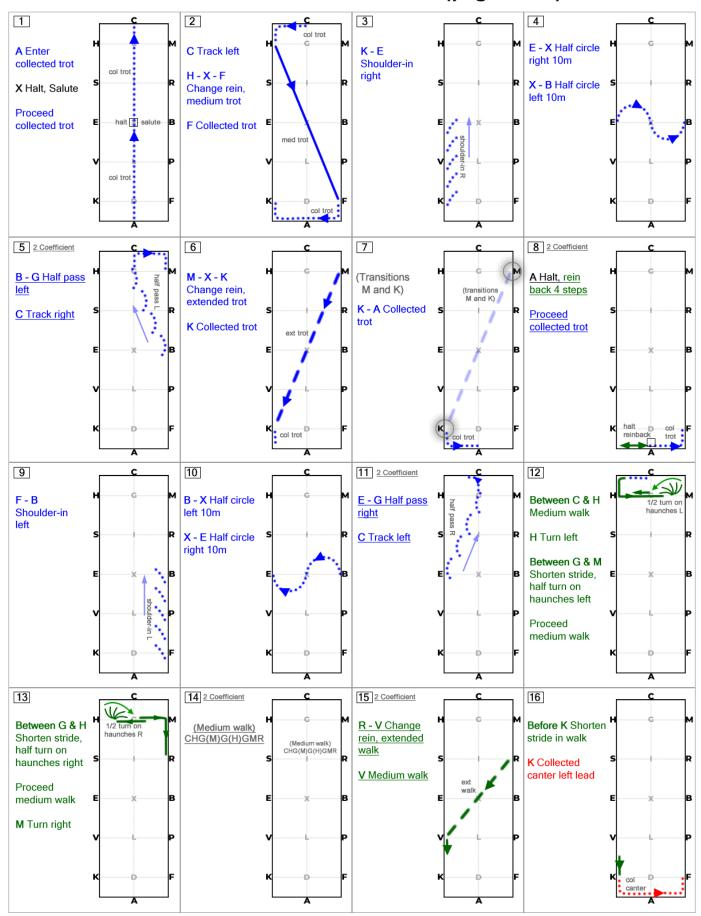


2019 USEF THIRD LEVEL TEST 2 (page 1 of 2)

©United States Dressage Federation (USDF) and United States Equestrian Federation (USEF)

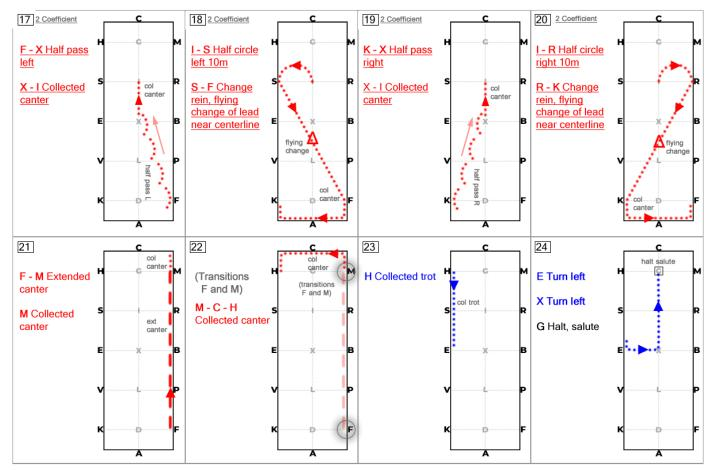


2019 USEF THIRD LEVEL TEST 2 (page 2 of 2)



2019 USEF THIRD LEVEL TEST 3 (page 1 of 2)

©United States Dressage Federation (USDF) and United States Equestrian Federation (USEF)



2019 USEF THIRD LEVEL TEST 3 (page 2 of 2)

 FREE WALK
 COL TROT
 COL CANTER

 MEDIUM WALK
 MED TROT
 MED CANTER

 EXT WALK
 EXT TROT
 EXT CANTER

2019 USEF THIRD LEVEL TEST 1 Call Sheet

		Test	Coefficient
1.	Α	Enter collected trot	
1.	х	Halt, salute	
		Proceed collected trot	
2.	С	Track left	
	S – V	Shoulder-in left	
3.	V – L	Half circle left 10m	2
	L – H	Half pass left	
4.	R – P	Shoulder-in right	
5.	P – L	Half circle right 10m	2
	L-M	Half pass right	
6.	H – X – F	Medium trot	
	F	Collected trot	
7.	Α	Halt, rein back 4 steps	2
		Proceed medium walk	
8.	K — R	Change rein, extended walk	2
	R	Medium walk	
9.	Μ	Turn left	
	Between G & H	Shorten stride, half turn on haunches left	
		Proceed medium walk	
10.	Between G & M	Shorten stride, half turn on haunches right	
	Н	Proceed medium walk	
		Track right	
11.		(Medium walk) RMG(H)G(M)GHC	2
12.	Before C	Shorten the stride in walk	
	С	Collected canter right lead	
13.	M – F	Medium canter	
	F	Collected canter	
14.	V	Circle right 10m	
15.	V – R	Change rein, flying change of lead between centerline and R	2
16.	Н — К	Extended canter	
	К	Collected canter	
17.		(Transitions H and K)	
	K – A – P	Collected canter	
18.	Р	Circle left 10m	
19.	P – S	Change rein, flying change of lead between centerline and S	2
20.	С	Collected trot	
21.	M – X – K	Extended trot	
	К	Collected trot	
22.		(Transitions M and K)	
	K – A	Collected trot	
23.	A	Down centerline	
	Х	Halt, salute	

READER PLEASE NOTE: Anything in parentheses should not be read.

2019 USEF THIRD LEVEL TEST 2 Call Sheet

		Test	Coefficient
1.	А	Enter collected trot	
	Х	Halt, salute	
		Proceed collected trot	
2.	С	Track right	
2.	M – X – K	Change rein, medium trot	
	К	Collected trot	
3.	F – B	Shoulder-in left	
4.	B – M	Renvers right	2
5.	H –X – F	Change rein, extended trot	2
	F	Collected trot	
6.		(Transitions H and F)	
	F – A – K	Collected trot	
7.	К — Е	Shoulder-in right	
8.	E – H	Renvers left	2
9.	С	Medium walk	
	М	Turn right	
	Between G & H	Shorten stride, half turn on haunches right	
		Proceed medium walk	
10.	Between G & M	Shorten stride, half turn on haunches left	
		Proceed medium walk	
	Н	Turn left	
11.		(Medium walk) CMG(H)G(M)GHS	2
12.	S — P	Change rein, extended walk	2
	Р	Medium walk	
13.	Before F	Shorten the stride in walk	
	F	Collected canter right lead	
14.	A	Down centerline	
	D – R	Half pass right	
15.	Between R & M	Flying change of lead	2
16.	Н — К	Medium canter	
	К	Collected canter	
17.	А	Down centerline	
	D – S	Half pass left	
18.	Between S & H	Flying change of lead	2
19.	С	Circle right 20m, showing a clear release of both reins for 4-5 strides over	2
		centerline	
20.	M – F	Extended canter	2
	F	Collected canter	
21.		(Transitions M and F)	
	F – A	Collected canter	
22.	А	Down centerline	
	L	Collected trot	
	<u> </u>	Halt, salute	

READER PLEASE NOTE: Anything in parentheses should not be read.

2019 USEF THIRD LEVEL TEST 3

Call Sheet

		Test	Coefficient
1.	A	Enter collected trot	
	Х	Halt, salute	
		Proceed collected trot	
2.	С	Track left	
	H – X – F	Change rein, medium trot	
	F	Collected trot	
2	K – E	Shoulder-in right	
3. 4. 5.	E – X	Half circle right 10m	
		Half circle left 10m	
	X – B		
	B – G	Half pass left	2
	С	Track right	
6.	M –X –K	Change rein, extended trot	
	K	Collected trot	
7.		(Transitions M and K)	
	К — А	Collected trot	
8.	А	Halt, rein back 4 steps	2
		Proceed collected trot	
9.	F – B	Shoulder-in left	
10.	B – X	Half circle left 10m	
	Х — Е	Half circle right 10m	
11.	E – G	Half pass right	2
	C	Track left	-
12.	Between C & H	Medium walk	
12.	H	Turn left	
	п Between G & M		
	Between G & M	Shorten stride, half turn on haunches left	
10		Proceed medium walk	
13.	Between G & H	Shorten stride, half turn on haunches right	
		Proceed medium walk	
	Μ	Turn right	
14.		(Medium walk) CHG(M)G(H)GMR	2
15.	R – V	Change rein, extended walk	2
	V	Medium walk	
16.	Before K	Shorten the stride in walk	
	К	Collected canter left lead	
17.	F — X	Half pass left	2
	X – I	Collected canter	
18.	I-S	Half circle left 10m	2
	S – F	Change rein, flying change of lead near centerline	-
19.	K-X	Half pass right	2
тЭ.	X – I	Collected canter	<u>ک</u>
20.	I - R	Half circle right 10m	2
20.			۲
24	R – K	Change rein, flying change of lead near centerline	
21.	F – M	Extended canter	
	Μ	Collected canter	
22.		(Transitions F and M)	
	M – C – H	Collected canter	
23.	Н	Collected trot	
24.	E	Turn left	
	Х	Turn left	
	G	Halt, salute	

READER PLEASE NOTE: Anything in parentheses should not be read. ©United States Dressage Federation (USDF) and United States Equestrian Federation (USEF)